

April 19, 2022 | 11:00 - 15:00 CET

Audi A6 Avant e-tron concept: The vehicle shown here is a concept car that is not available as a production model.

Disclaimer

The following presentations as well as remarks/comments and explanations in this context contain forward-looking statements on the business development of the Audi Group. These statements are based on assumptions relating to the development of the economic, political and legal environment in individual countries, economic regions and markets, and in particular for the automotive industry, which we have made on the basis of the information available to us and which we consider to be realistic at the time of going to press. The estimates given entail a degree of risk, and actual developments may differ from those forecast.

At the time of preparing these presentations, it is not yet possible to conclusively assess the specific effects of the latest developments in the Russia-Ukraine conflict on the Audi Group's business, nor is it possible to predict with sufficient certainty to what extent further escalation of the Russia-Ukraine conflict will impact on the global economy and growth in the industry in fiscal year 2022.

Any changes in significant parameters relating to our key sales markets, or any significant shifts in exchange rates or commodities relevant to the Audi Group or the supply with parts (especially semiconductors), or deviations in the actual effects of the Covid-19 pandemic from the scenario presented will have a corresponding effect on the development of our business. In addition, there may be departures from our expected business development if the assessments of the factors influencing sustainable value enhancement and of risks and opportunities presented develop in a way other than we are currently expecting, or if additional risks and opportunities or other factors emerge that affect the development of our business.

We do not update forward-looking statements retrospectively. Such statements are valid on the date of publication and can be superseded.

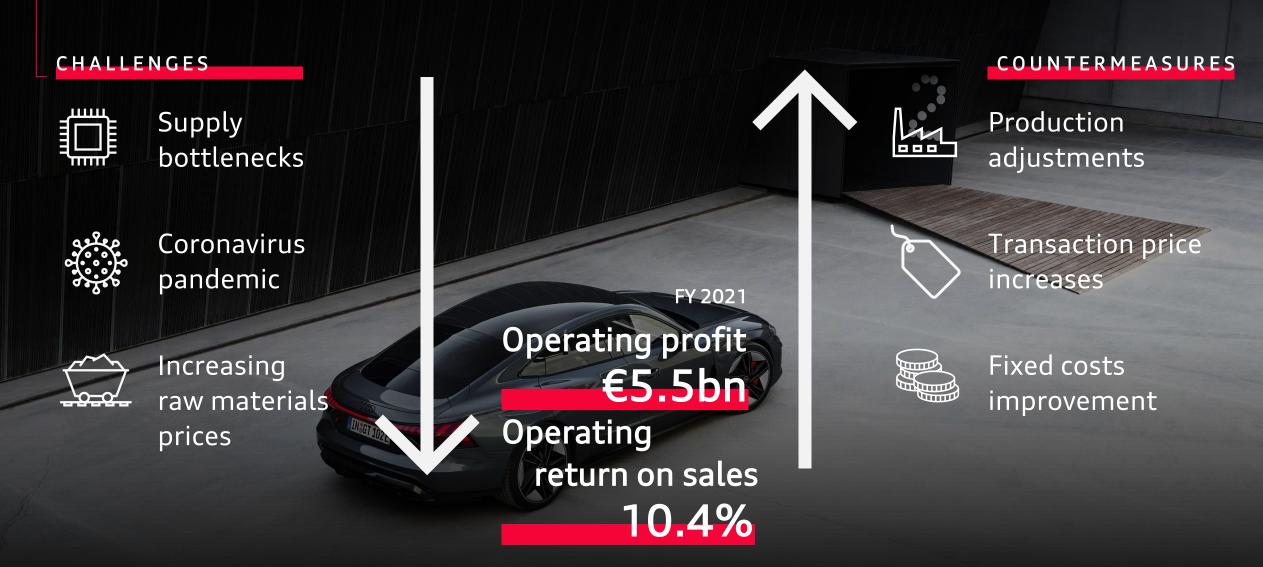
This information does not constitute an offer to exchange or sell or an offer to exchange or buy any securities.



April 19, 2022 | 11:00 - 15:00 CET | Jürgen Rittersberger | CFO

Audi A6 Avant e-tron concept: The vehicle shown here is a concept car that is not available as a production model.

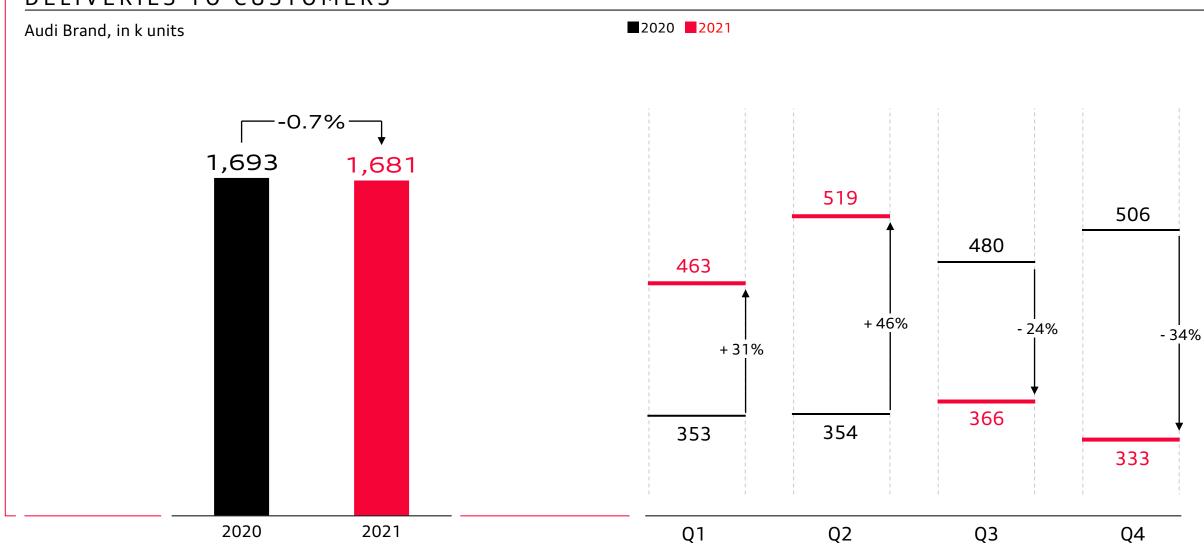
Audi achieves solid operating result in a volatile environment – lost sales compensated through beneficial pricing and consistent management.



Audi RS e-tron GT: Combined electric power consumption in kWh/100 km: 20.2-19.3 (NEDC), 22.5-20.6 (WLTP); combined CO₂ emissions in g/km: 0 Information on fuel/power consumption and CO₂ emissions in ranges depending on the chosen equipment level of the car.

Strong market demand can only partly be satisfied due to chips shortage - after a low point in Q3, sequential sales improvement in November and December.

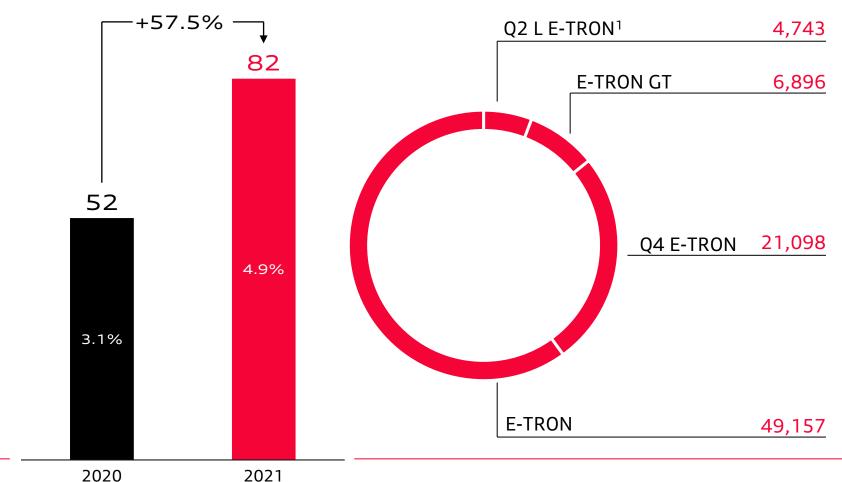
DELIVERIES TO CUSTOMERS



BEV transformation is well underway: 5% of total deliveries are now fully electric.

BEV DELIVERIES TO CUSTOMERS¹

Audi Brand, in k units



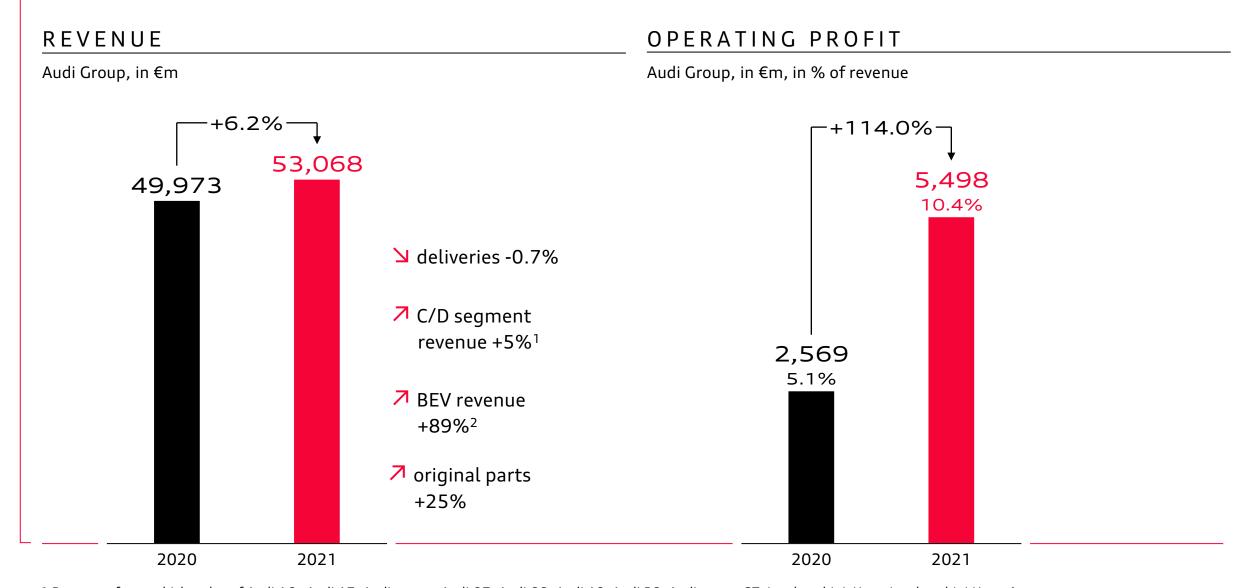
1 Includes Audi Q2 L e-tron, which is only available in China.



Audi RS e-tron GT: Combined electric power consumption in kWh/100 km: 20.2-19.3 (NEDC), 22.5-20.6 (WLTP); combined CO₂ emissions in g/km: 0;

Information on fuel/power consumption and CO₂ emissions in ranges depending on the chosen equipment level of the car.

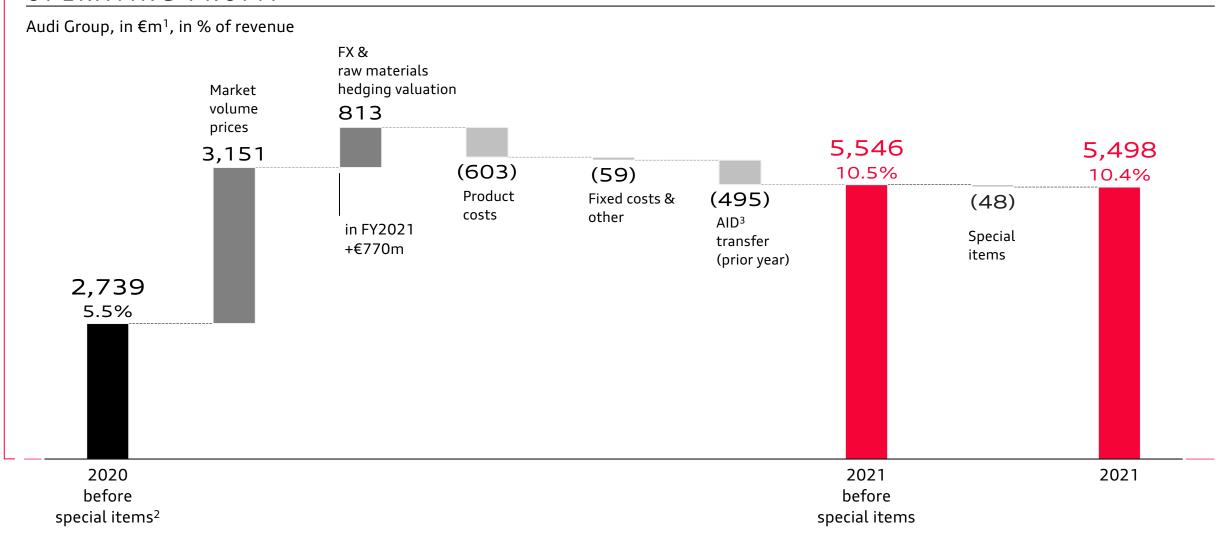
Revenue increased by 6% mainly thanks to improved pricing, BEV market introductions as well as strong performance of the aftersales business.



¹ Revenues from vehicle sales of Audi A6, Audi A7, Audi e-tron, Audi Q7, Audi Q8, Audi A8, Audi R8, Audi e-tron GT, Lamborghini Urus, Lamborghini Huracán. 2 Revenues from vehicle sales of Audi e-tron, Audi e-tron GT, Audi Q4 e-tron.

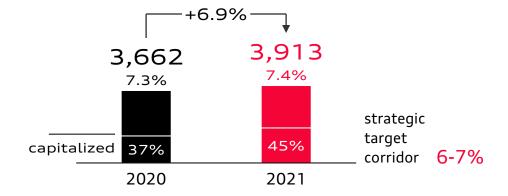
Strong pricing and residual values drive improvement in operating profit; tailwind from raw materials valuation effect.

OPERATING PROFIT



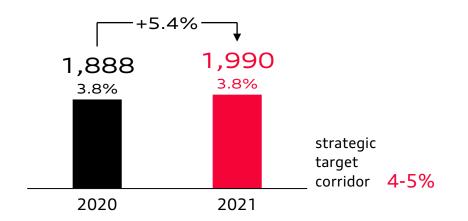
RESEARCH & DEVELOPMENT

Audi Group, in €m, in % of revenue, capitalization rate in % of cash R&D



CAPITAL EXPENDITURE

Audi Group, in €m, in % of revenue

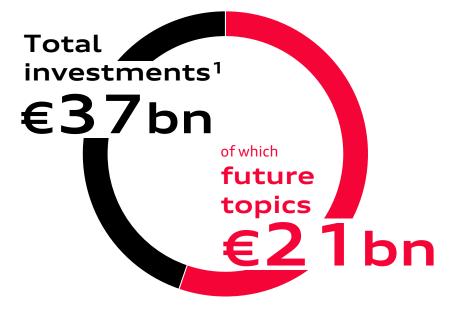





With €21bn, over 55% of investment budget is set aside for electrification, hybridization and digitalization.

5-YEAR INVESTMENT PLAN

Audi Group, in €bn, PR 70.0P, excl. Bentley, 2022-2026







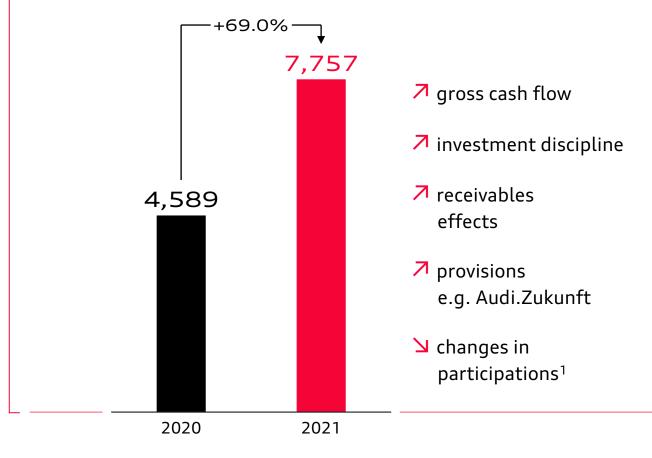
available as a production model.

¹ Sum of capital expenditure and R&D activities according to Planning Round 70, for the periods 2022-2026. All figures rounded to the nearest billion; discrepancies may arise when figures are added together individually. 2 Including other future topics, not including CARIAD budget.

High net cash flow is mainly driven by strong operating performance.

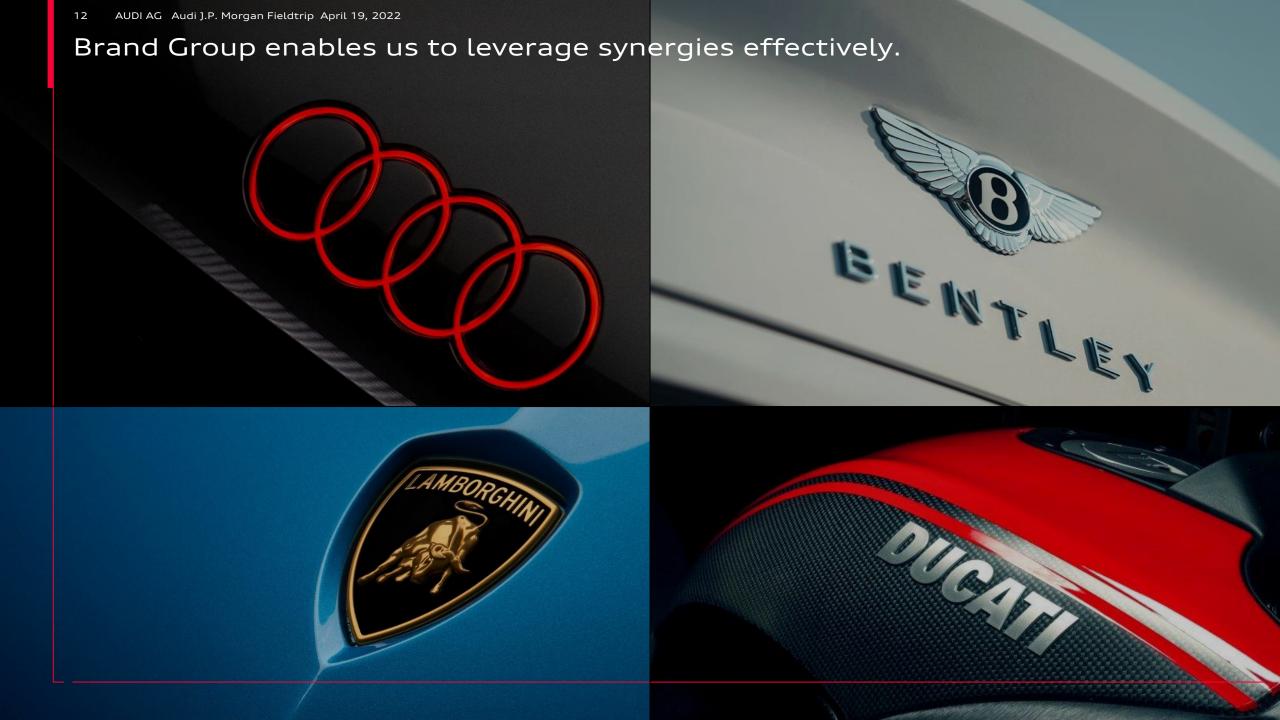
NET CASH FLOW

Audi Group, in €m



¹ FY2020 figure includes approx. €1.5bn cash inflow from transfer of participations: Audi Electronics Venture GmbH, Autonomous Intelligent Driving GmbH and economic property of FAW-VW to the Volkswagen Group, as well as adjustment to There Holding participation;





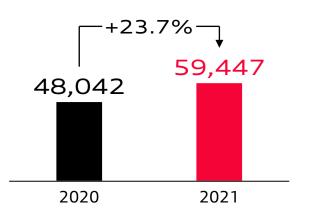


Ducati with a successful year – deliveries increase by 24%, return on sales reaches 7%.

DELIVERIES TO CUSTOMERS

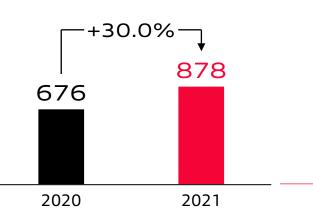
OPERATING RESULT

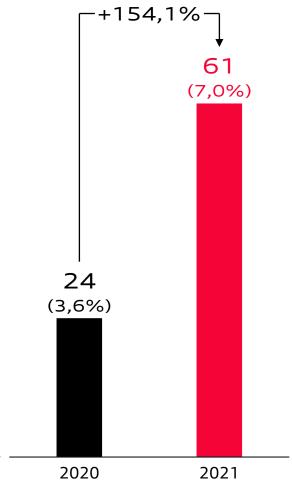
Ducati Brand, in units

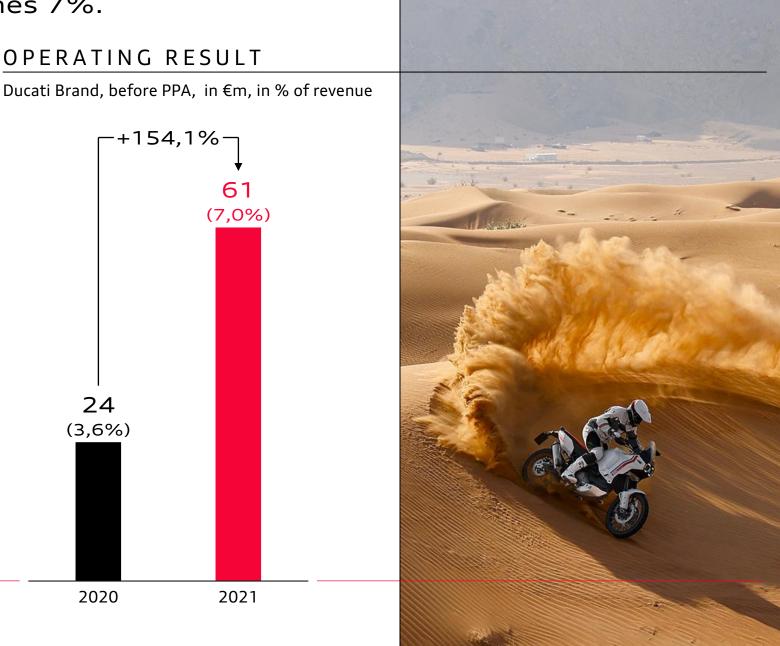




Ducati Brand, in €m







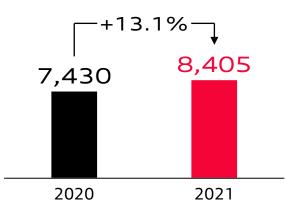
Lamborghini with a successful year return on sales above 20%.

DELIVERIES TO CUSTOMERS

OPERATING RESULT

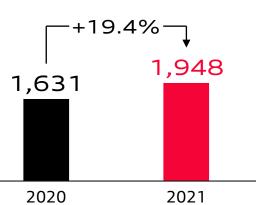
Lamborghini subgroup, in €m, in % of revenue

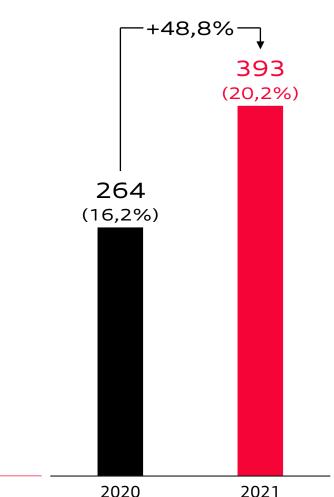
Lamborghini subgroup¹, in units



REVENUE

Lamborghini subgroup, in €m





¹ Lamborghini subgroup comprises all the Brand operations, previously disclosed revenue figures referred to the automotive sales only.



RETURN ON SALES TARGET	R	ΕT	URN	O N	SALES	TARGETS	5
------------------------	---	----	------------	-----	-------	---------	---

2022-2030

FROM 2030

 ∞

AUDI BRAND

9-11%

>11%



LAMBORGHINI

22-25%

>25%



DUCATI

8-10%

>10%



to be published with the Q1 2022 results

AUDI GROUP

9-11%

>11%

Vorsprung

NOTE OF THE PROPERTY OF THE PR

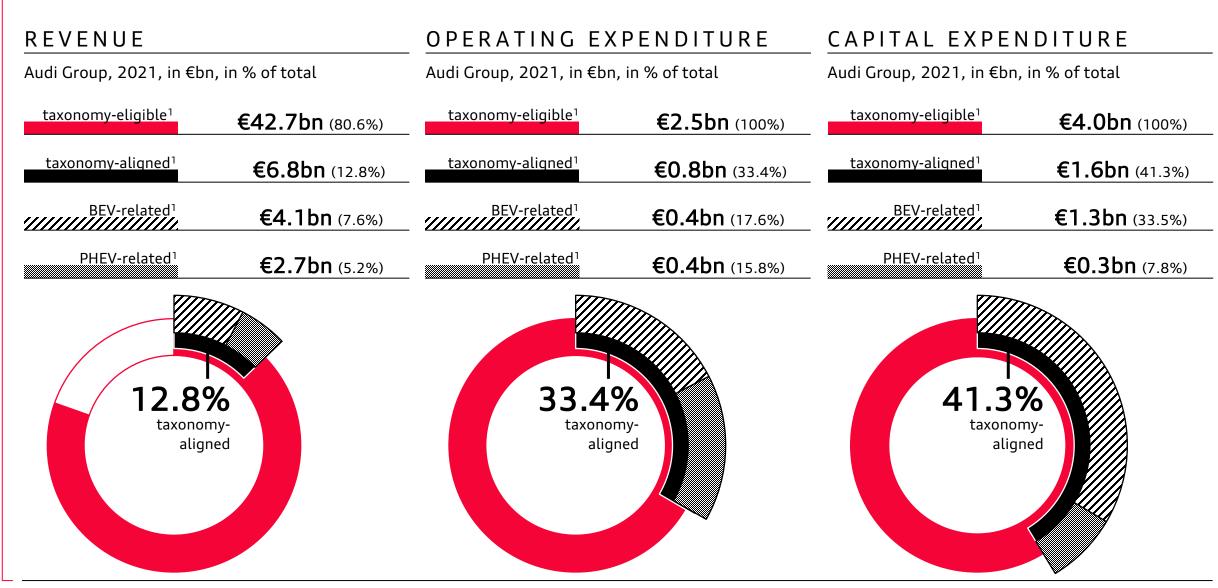
increasing \(\begin{array}{c} \text{TMOMS} \\ \text{Consideration} \end{array}

RoS > 11%

FULL BEV
TRANSFORMATION



Audi aligns decision-making along the ESG criteria and increases transparency with EU-taxonomy reporting.



¹ For more Information on EU-taxonomy, variables definitions and underlying assumptions please refer to Audi Report 2021 p. 50 ff.

Audi FAW NEV Company is a cornerstone of our electrification initiative in China.

cars based on the platform

150 Cannual production capacity

€2.6bn
project investment

PRESS SHOP

BODY CONSTRUCTION

PAINT SHOP

BATTERY ASSEMBLY

0000

FINAL ASSEMBLY

CO₂-neutral production¹

1 Audi regards net carbon neutrality as a state in which, following the exhaustion of other possible measures aimed at reducing the still remaining CO₂ emissions caused by the products or activities of Audi and/or currently unavoidable CO₂ emissions within the scope of the supply chain, manufacturing and recycling of Audi vehicles, at least quantitative compensation is provided through voluntary and globally conducted compensation projects. Throughout the utilization phase of a vehicle, meaning from when a vehicle is delivered to a customer, CO₂ emissions produced are not taken into account.





April 19, 2022 | 11:00 – 15:00 CET | Dr.-Ing. Joachim Doerr | Project Lead Platform PPE41A

Audi A6 Avant e-tron concept: The vehicle shown here is a concept car that is not available as a production model.

Audi BEV portfolio continues to grow – from 8 models today to over 20 fully electric models in 2026.



*Audi Q2L e-tron, Audi Q5 e-tron are only available for sale in China. Combined electric power consumption in kWh/100 km: Audi e-tron GT: 19.6–18.8 (NEDC); Audi RS e-tron GT: 20.2–19.3 (NEDC); Audi e-tron: 24.3–21.4 (NEDC); Audi e-tron Sportback: 24.0–20.9 (NEDC); Audi Q4 e-tron: 18.3–15.2 (NEDC); Audi Q4 e-tron Sportback: 18.1–15.0 (NEDC); Combined CO₂ emissions of all vehicles in g/km: 0 (NEDC); Information on power consumption and CO₂ emissions in ranges depending on the chosen equipment level of the car.

We benefit greatly from the synergies in the Volkswagen Group both in hardware and software: PPE scales high-performance features for the broader market.

Hardware BEV PLATFORMS

]1



Software

CARIAD

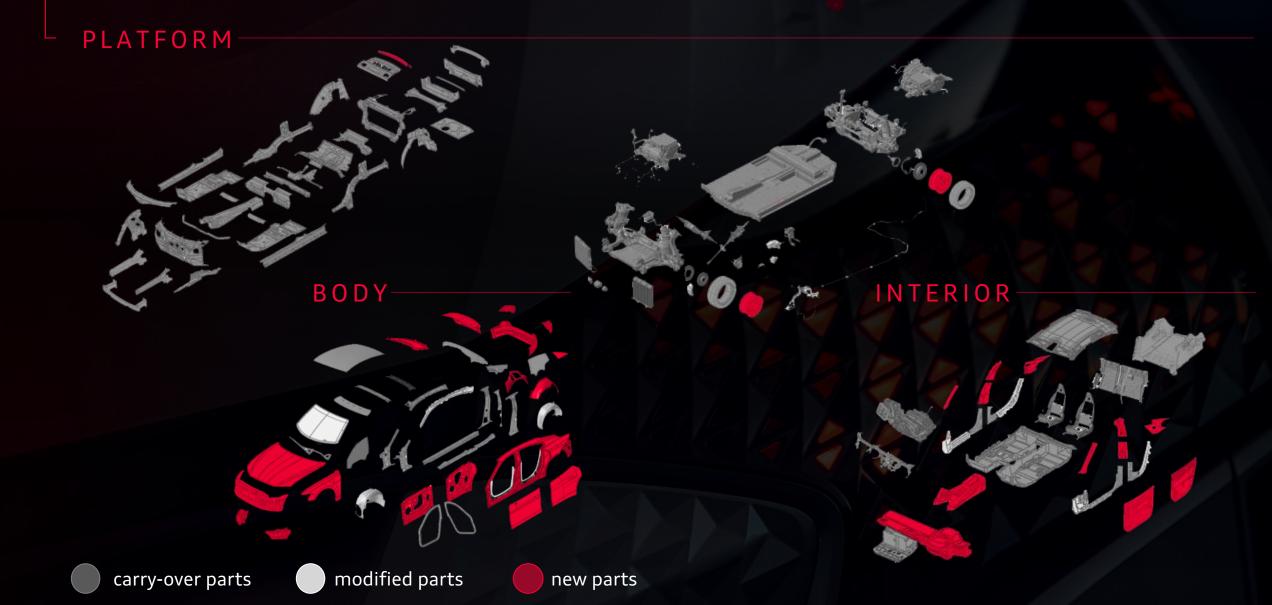
PPE



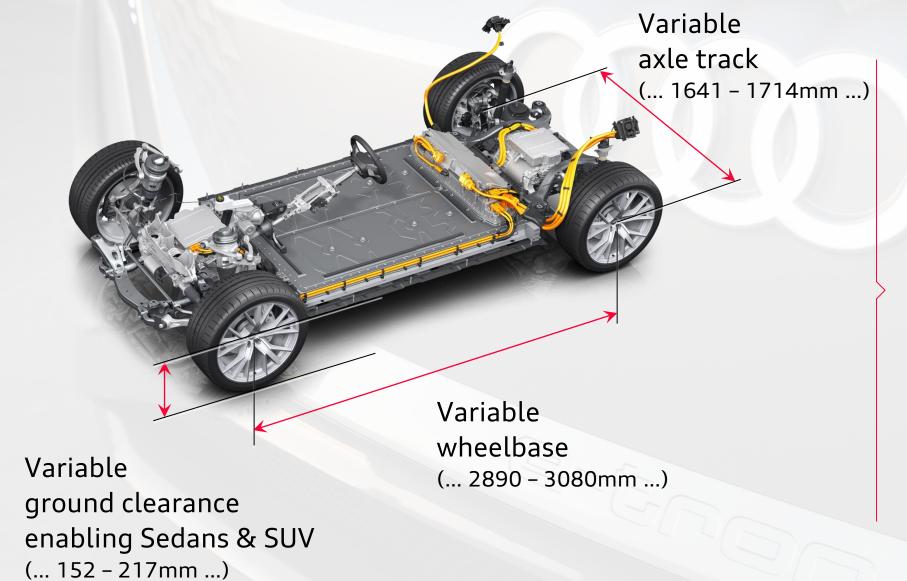
UNIFIED TECHNOLOGY AND SOFTWARE PLATFORM FOR ALL VEHICLES IN THE VOLKSWAGEN GROUP

MEB

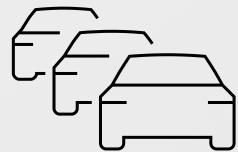




PPE provides high level of flexibility, enabling products in B to C segment across the Volkswagen Group.



high platform flexibility enables broad range of models





A6 Avant e-tron concept shows another glimpse into the future with the iconic avant bodyshape.



DESIGN

cW value of just 0.24 enables up to 700 km WLTP range Digital Matrix LED



800V charging with up to 270 kW 300 km in 10 min $5 \rightarrow 80\%$ in <25 min

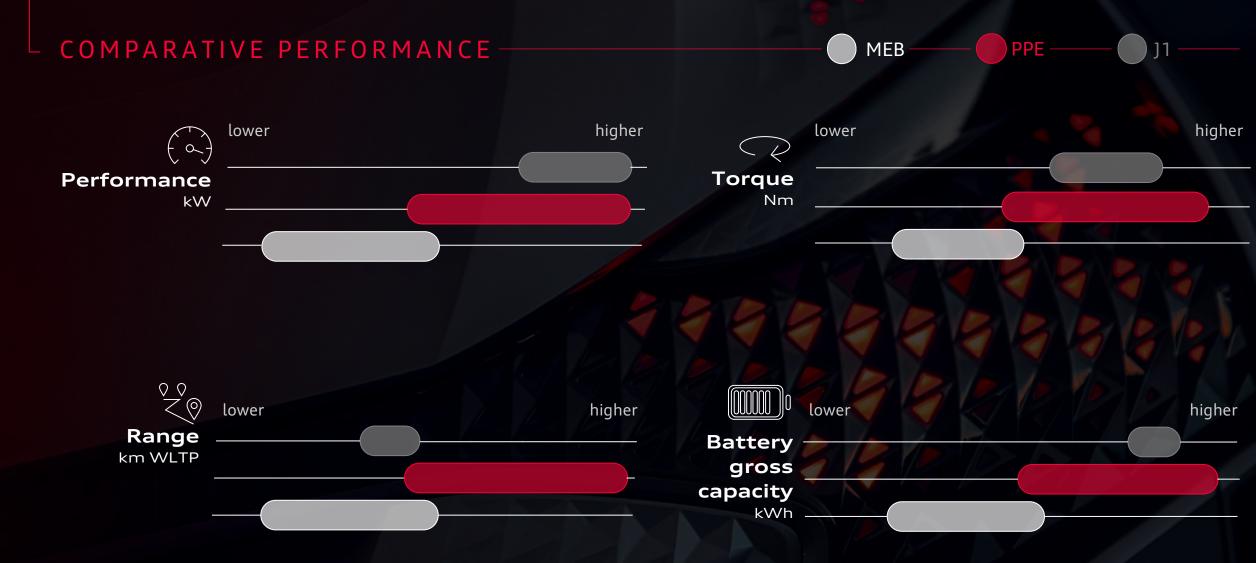


PERFORMANCE

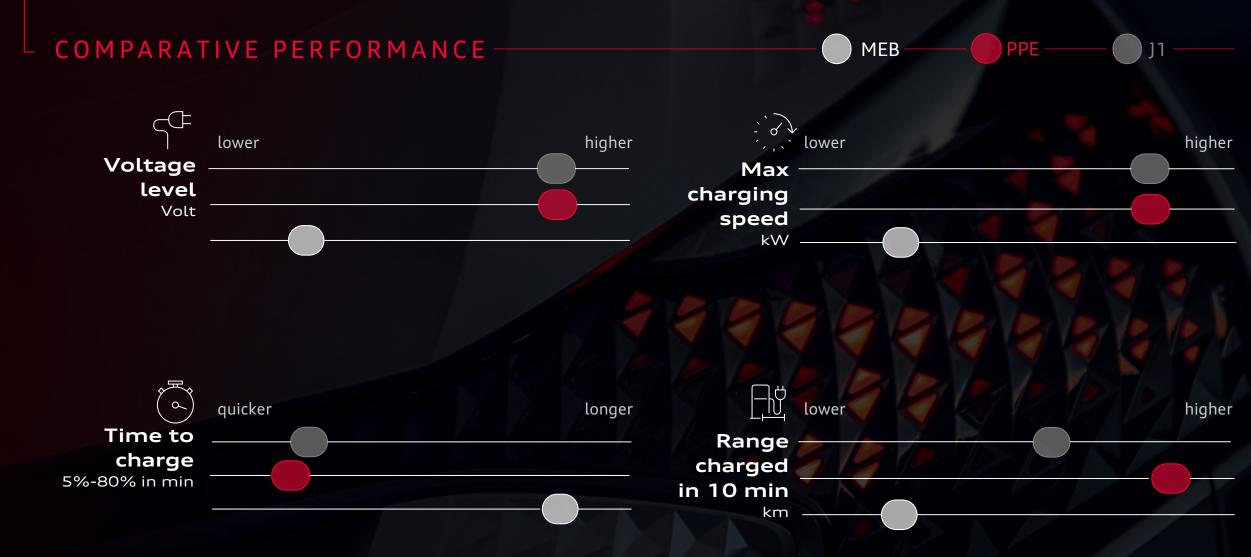
power output up to 350 kW and a torque of 800 Nm Audi air suspension with adaptive dampers 0→ 100 kmh in under 4 seconds



A6 Avant e-tron concept



With the PPE we scale the high-end performance of the J1 platform and cover broad range of customer segments.



With the PPE platform we continue to balance differentiation with the use of carry-over parts.


AUDI Q6 E-TRON—VS. PORSCHE MACAN (BEV)

AUDI Q6 E-TRON —— VS. AUDI A6 E-TRON

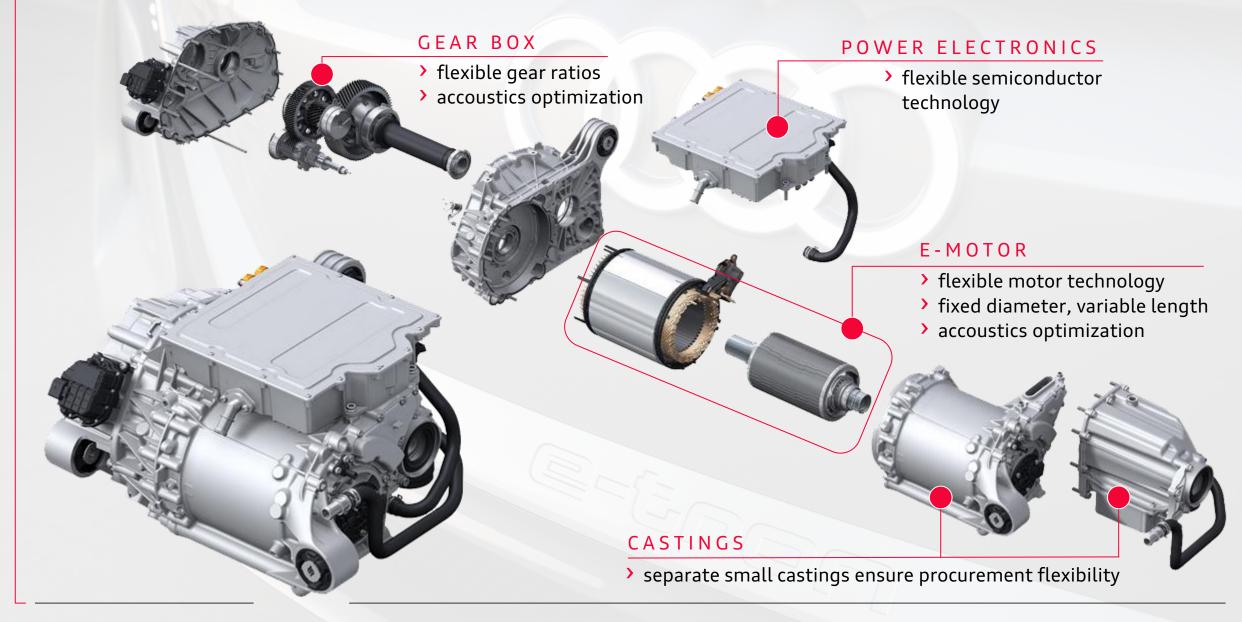
carry-over parts

modified parts

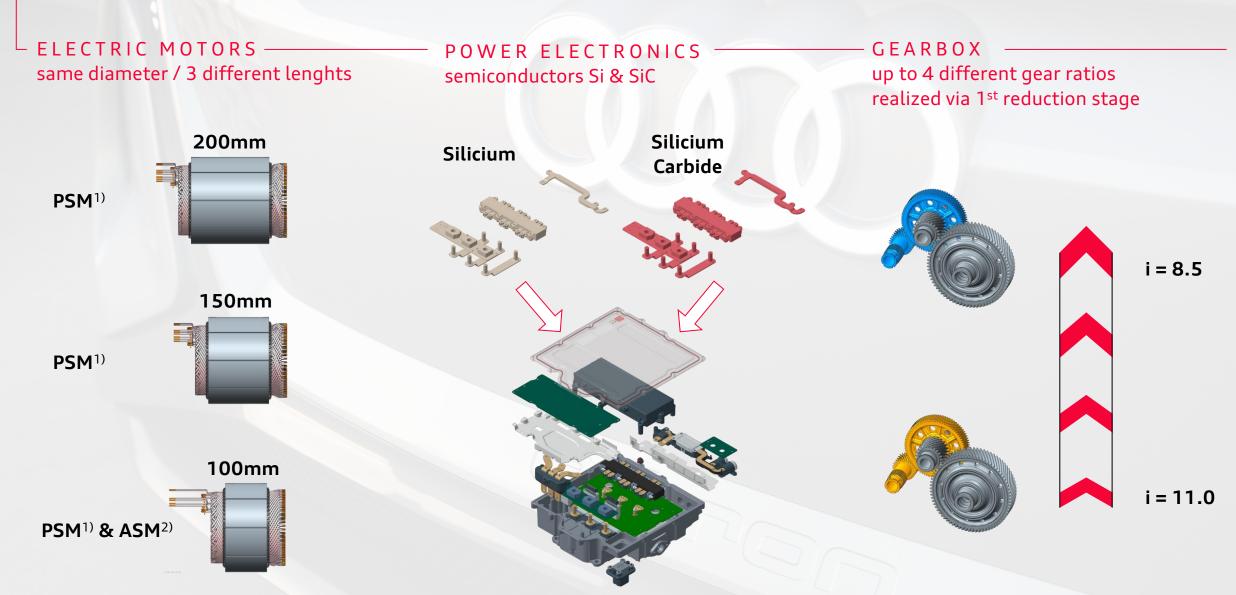
new parts



E-axle development with the design-to cost approach: reduced variance combined with flexibility in key components enabling highest efficiency and performance.




The key components in the PPE e-axle kit follow a strict modular logic with a high level of carry-over parts.



¹⁾ PSM: Permanenterregte Synchron Maschine (permanent synchronous motor); ²⁾ ASM: Asynchron Maschine (asynchronous motor)

Technological advances and comprehensive system optimization lead to improved efficiency and performance.





800V HV system

→ ultra fast charging capability



Silicium carbide semiconductors

→ highest efficiency in power electronics



Oil system for gears and e-motor with electric oil pump and dry sump lubrication

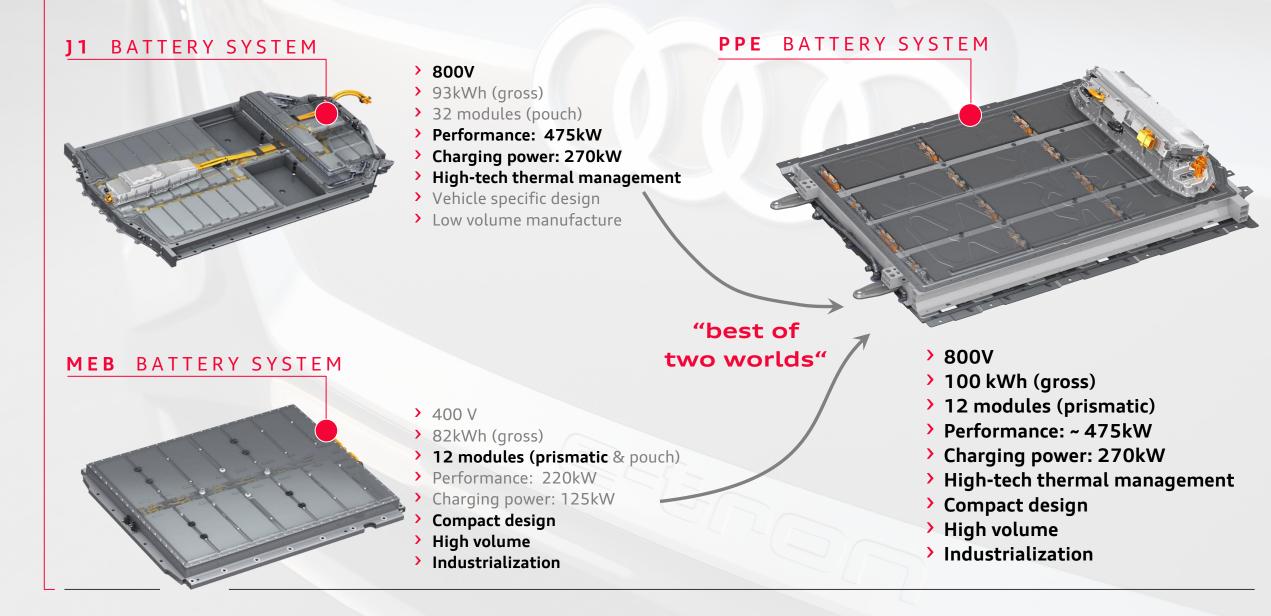
→ low friction and enhanced efficiency




E-motor with hairpin winding and direct oil cooling for stator and rotor

→ high power density / reduction of rare earths

PPE battery system is "best of two worlds" – combines high performance with industrialization benefits and ensures capabilities to integrate new technology.





Worldwide compatibility

PPE is designed for global availability – the system is compatible with the worldwide charging infrastructure

Audi leverages synergies with the VW Group to ensure battery availability and competitive costs.

capacity requirements of

240 GWh

SKELLEFTEÅ
SWEDEN
NORTHVOLT

Premium cells

Production start: 2023

in Europe





SALZGITTER

GERMANY

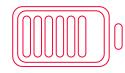
Production start: 2025

VALENCIA

SPAIN

40 GWh p.a.

Production start: 2026



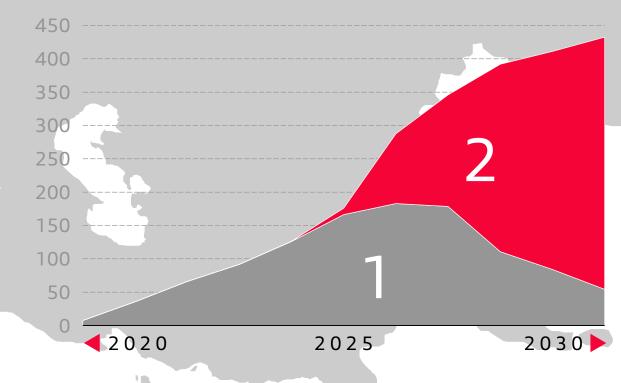
80% of VW Group applications covered by unified cell by 2030

VOLKSWAGEN GROUP BATTERY REQUIREMENTS

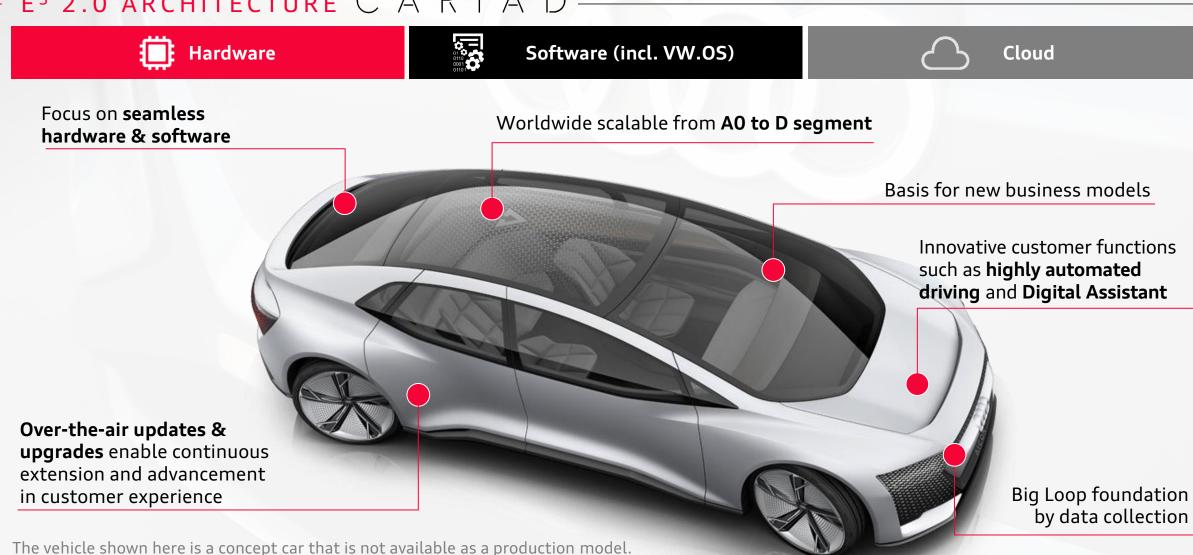
GWh, worldwide

demand covered by selected suppliers

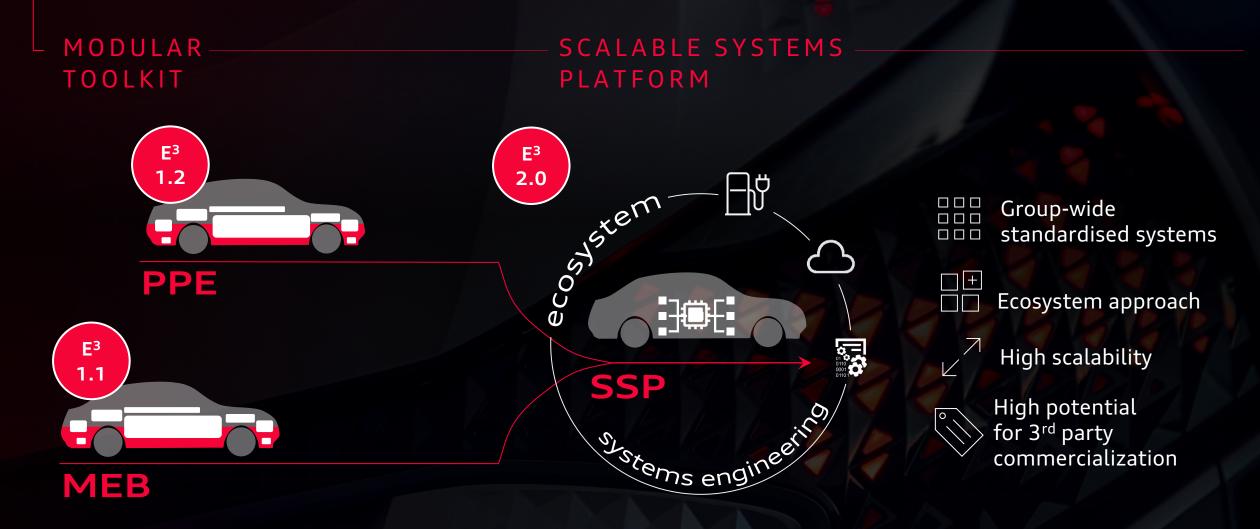
demand covered by VW in-house / with partners



E³ 2.0 ARCHITECTURE C A R I A D



The integration of hard- and software will be complete with the SSP (Scalable Systems Platform).







The indicated consumption and emissions values were determined according to the legally specified measuring methods. Since September 1, 2017, type approval for certain new vehicles has been performed in accordance with the Worldwide Harmonized Light Vehicles Test Procedure (WLTP), a more realistic test procedure for measuring fuel consumption and CO_2 emissions. Since September 1, 2018, the WLTP has gradually replaced the New European Driving Cycle (NEDC). Due to the more realistic test conditions, the consumption and CO_2 emission values measured are in many cases higher than the values measured according to the NEDC. Additional information about the differences between WLTP and NEDC is available at www.audi.de/wltp.

At the moment, it is still mandatory to communicate the NEDC values. In the case of new vehicles for which type approval was performed using WLTP, the NEDC values are derived from the WLTP values. WLTP values can be provided voluntarily until their use becomes mandatory. If NEDC values are indicated as a range, they do not refer to one, specific vehicle and are not an integral element of the offer. They are provided only for the purpose of comparison between the various vehicle types. Additional equipment and accessories (attachment parts, tire size, etc.) can change relevant vehicle parameters, such as weight, rolling resistance and aerodynamics and, like weather and traffic conditions as well as individual driving style, influence a vehicle's electric power consumption, CO₂ emissions and performance figures.

Further information on official fuel consumption figures and the official specific CO₂ emissions of new passenger cars can be found in the "Guide on the fuel economy, CO₂ emissions and power consumption of all new passenger car models," which is available free of charge at all sales dealerships and from DAT Deutsche Automobil Treuhand GmbH, Hellmuth-Hirth-Str. 1, 73760 Ostfildern-Scharnhausen, Germany or at www.dat.de.