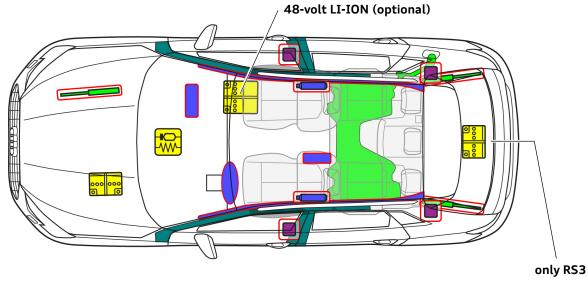


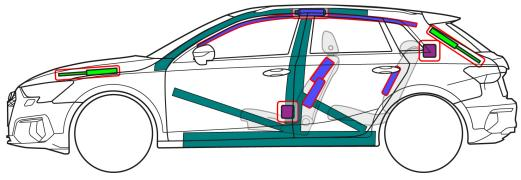
# **Audi** A3 / S3 / RS3

B

# Sportback, as of 2019







Note: The illustration shows the maximum possible range of equipment.

	Airbag		Stored gas inflator		Seat belt pretensioner		SRS control unit		Pedestrian protection active system
1	Automatic roll-over protection system		Gas strut / preloaded spring		High-strength zones		Special attention		
000000	Battery, Low Voltage	HH	Ultra- capacitor, low-voltage		Fuel tank		Gas tank		Safety valve
	Battery pack, high-voltage	2	High voltage cable	8	High voltage separator	00	Fuse box, disabling high- voltage system	HAH	High voltage ultra-capacitor

Additional information

**Document number** rds\_au\_380\_001\_en

**Version** 09/2021

Page



## M Audi A3 / S3 / RS3

## Sportback, as of 2019

### 3. Disable direct hazards / safety regulations

Turn off the ignition



#### 12-volt electrical system deactivation



Locate the 12-volt battery Disconnect the negative terminal (-)



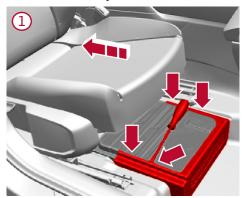


#### 48-volt electrical system deactivation

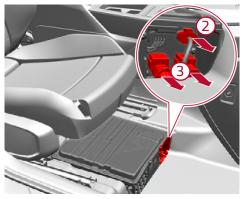


LI ION

Move the front passenger seat back and remove the battery cover

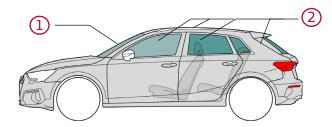


Disconnect the connector on the front of the battery



In the event of an accident in which the airbags are deployed, the 48-volt electrical system will be automatically deactivated.

#### 4. Access to the occupants



#### Glass types:

- 1 Composite safety glass
- Single-layer safety glass

### 5. Stored energy / liquids / gases / solids









max. 55 l









12 V











48 V Optional

LI ION

Additional information Document number Version Page 09/2021 2 of 3

rds\_au\_380\_001\_en



# **Audi** A3 / S3 / RS3

Sportback, as of 2019

#### 6. In case of fire













Lithium ion batteries can self-ignite spontaneously or after a delay in the event of damage or incorrect use, and can re-ignite after a fire has been suppressed. Wear suitable safety equipment.



### 10. Explanation of pictograms used



























Diesel vehicle

Attention,

Use thermal

Infrared camera

Lithium-ion battery

Use lots of water to extinguish the fire.

bonnet

Release the boot

Additional information