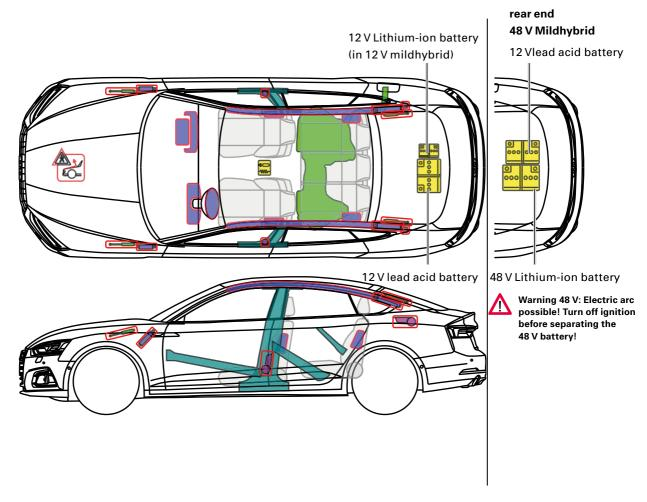


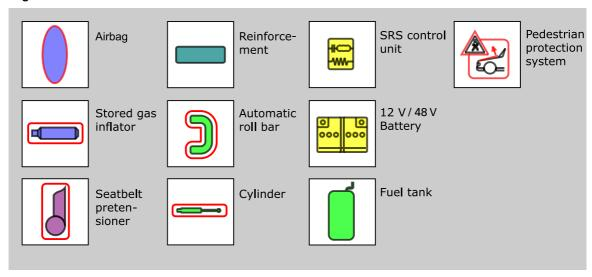


Audi A5 / S5 / RS5 Sportback

from 2016



Legend







Audi A5 / S5 Sportback 12 V Mildhybrid

from 2016

12 V lead acid battery and 12 V Lithium-ion battery

 Λ

12 V on-board Lithium-ion battery is automatically deactivated during accidents in which the airbag(s) deployed.

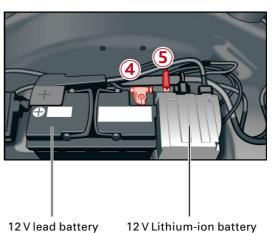
For all other cases, in order to deactivate the on-board power supply the 12 V Lithium-ion battery has to be separately disconnected in addition to the 12 V lead acid battery. Therefore:

- 1. remove the cargo floor from the trunk
- 2. remove the spare tire and vehicle tool kit
- 3. remove the battery bar
- 4. separate the minus pole of the 12 V lead acid battery
- 5. separate the minus pole of the 12 V Lithium-ion battery













Audi A5 / S5 Sportback 48 V Mildhybrid

from 2020

12 V lead acid battery and 48 V Lithium-Ion battery



48 V on-board Lithium-lon battery is automatically deactivated during accidents in which the airbag(s) deployed.

For all other cases, in order to deactivate the on-board power supply the 48 V Lithium-lon battery has to be separately disconnected in addition to the 12 V lead acid battery. Therefore:



WARNING! Hazard due to electric arc at 48 V



Turn off ignition before separating the 48V battery!

For minimization the risc of electric arc it is recommended to disconnect the batteries as follows:

- 1. Remove the cargo floor from the trunk
- 2. Localize the batteries
- 3. Separate the minus pole of the 12 V lead acid battery
- 4. Pull out the communication connector plug of the 48 V Lithium-Ion-battery
- 5. Separate the minus pole of the 48 V Lithium-Ion battery





48 V Lithium-Ionen battery

12 V lead acid battery



